SEARS / CRAFTSMAN®

As of date of manufacture, meets all ANSI/UL 325 Safety Standards



Garage Door Opener

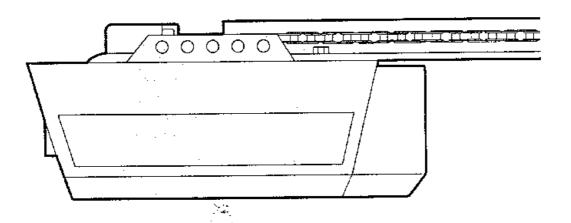
Models:

139.53998SRT - 1/2 HP

139.53914SRT - 1/2 HP

139.53913SRT - 1/3 HP

For Residential Use Only



Owner's Manual

Please read this manual and the enclosed safety materials carefully!

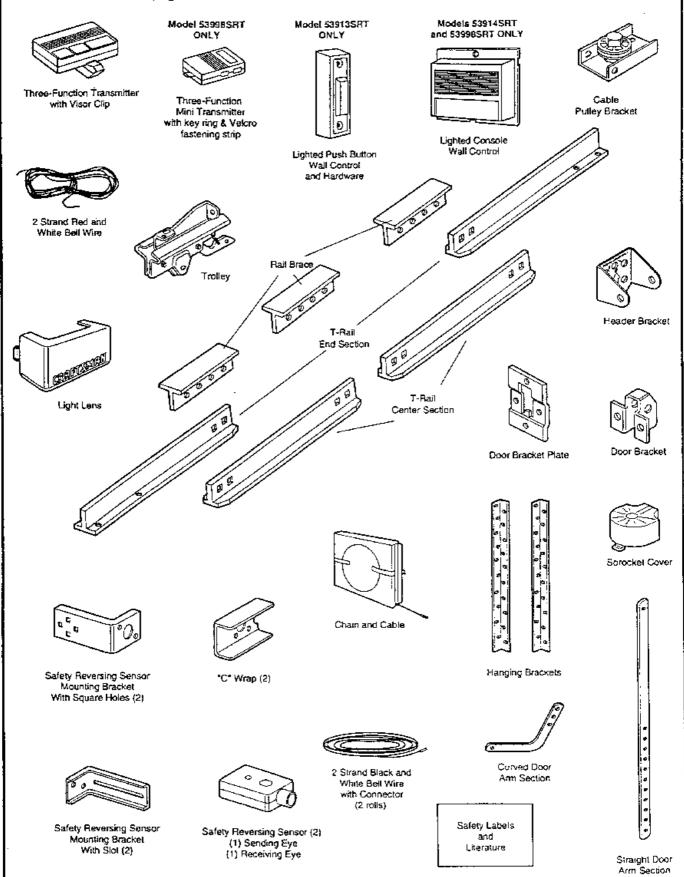
Fasten the manual near the garage door after installation.

Periodic checks and adjustment of the opener are required to ensure safe operation.

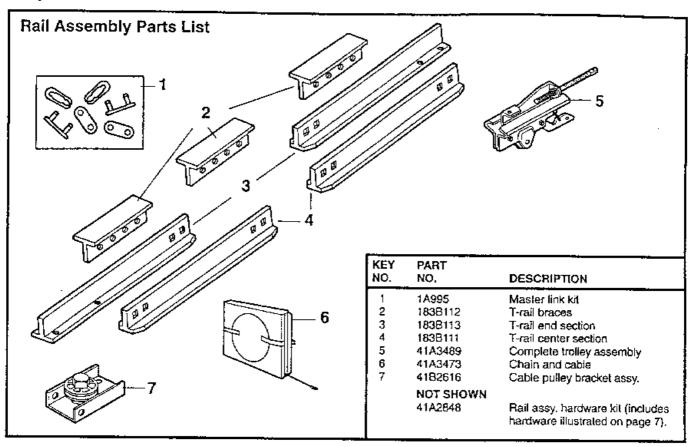
The model number label is located under the light lens on the front end panel of your opener as shown.

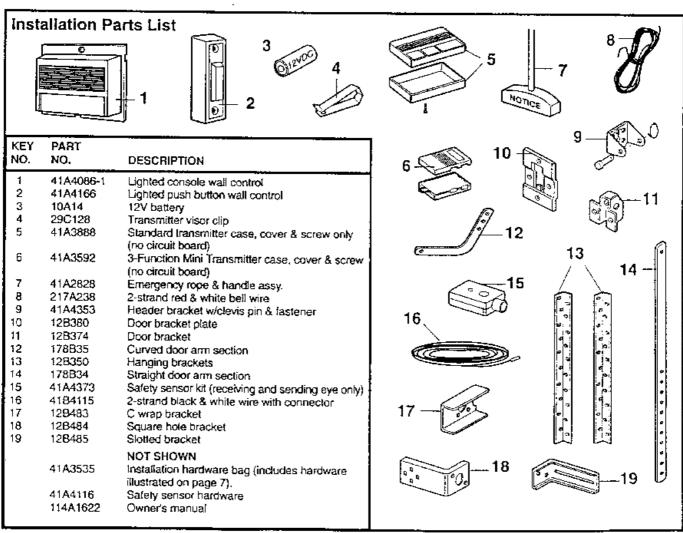
Opener Carton Inventory

Your garage door opener is packaged in one carton which contains all parts illustrated below. If anything is missing, carefully check the packing material. Parts may be "stuck" in the foam. Hardware for assembly and installation is shown on page 7.

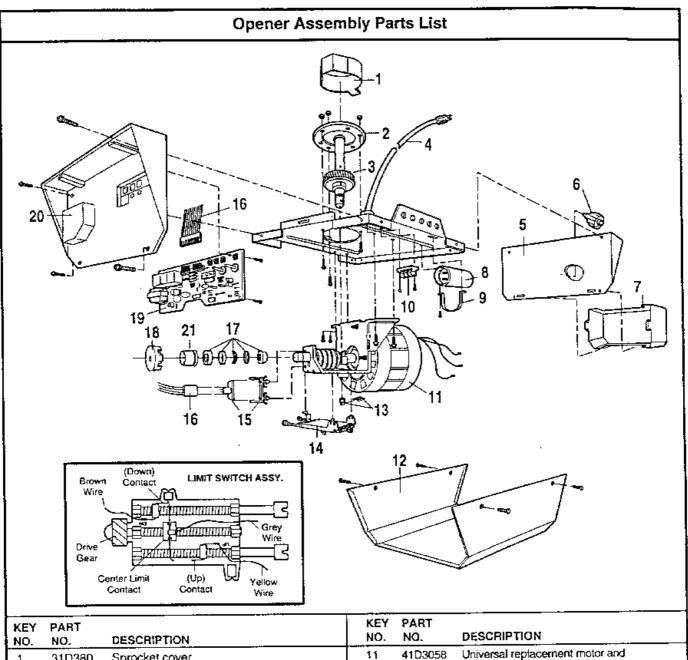


Repair Parts





Repair Parts



KEY NO.	PART NO.	DESCRIPTION	KEY NO.	PART NO.	DESCRIPTION
1	31D380	Sprocket cover	11	41D3058	Universal replacement motor and
2	41C4220	Gear and sprocket assy.	ļ		bracket assembly
		Complete with:	1		Complete with: Motor, worm, bracket,
		Spring washer			bearing assembly, RPM sensor
		Thrust washer	12		Cover -1/2 h.p.
		Retaining ring	1	41A3474-2	Cover -1/3 h.p.
		Bearing plate	13	41A2818	Helical gear and retainer wigrease
		Roll pins (2)	14	41D3452	Limit switch assembly
		Drive gear and worm gear	15	41C3005	RPM sensor assembly
		Helical gear w/retainer and grease	16	4104245	Wire harness assy, w/plug
. 3	41A2817	Drive/worm gear kit w/grease	17	41C2826	Shaft bearing kit
i		Roll pins (2)	18	41A2822	Interrupter cup assy.
4	41B4245	Line cord	19	41A4315-1	Receiver logic board assy.
5	41A4352	End panel			Complete with:
6	175888	Light socket			Logic board
7	108D46	Lens			End panel w/all labels
8	30B363	Capacitor - 1/2 h.p.	20	41A3691	End panel w/all labels
	308387	Capacitor - 1/3 h.p	21	206A65	Motor shaft insulator tube
-9	12A373	Capacitor bracket	ļ ,		
10	41A3150	Terminal block w/screws	· 1		NOT SHOWN
			İ	41A2825	Chassis assy, hardware kit (includes screws
					not designated by a number in illustration)

Accessories Sears offers many useful accessories for your garage door opener. They are illustrated below with Sears model numbers and descriptions							
53702	Emergency Key Release: Required for a garage with NO access door.	53759	3-Function Mini Transmitter: With key ring & Velcro fastening strip.				
53703	Outdoor Key Switch: Opens the garage door automatically from outside when transmitter is not handy.	53773	Wire-In Light Control: Controls interior or exterior lights. Wires into the electrical box like a dimmer switch.				
53904	8 ft. Rail Kit To allow an 8 foot door to open fully.	53774	Plug-In Light Control: Controls interior lights. Plugs into a wall receptacle.				
53905	10 ft. Rail To allow a 10 foot door to open fully.	53776	Touch Code Transmitter: Enables homeowner to operate garage door opener from outside by entering code on specially designed keyboard.				
53709	Door Clearance Brackets: (For Sectional Doors Only) Replace top brackets and rollers on door to reduce height of door travel. For use when installing opener in garage with low headroom clearance.	53775	Universal Touch Code Transmitter with Transformer: Works with all Sears and most other brand garage door openers.Includes wall mount receiver and connecting wire.				
53765	Universal Receiver with One Transmitter: Replacement radio control unit with one 3-channel transmitter and wall- mount receiver. Suitable for all Sears and most other brand openers.	53779	3-Function Standard Size Transmitter Includes visor clip. Only for use with 53000SRT Series garage door openers and light controls.				
53766	Universal Receiver with Two Transmitters: Replacement radio control unit with two 3-channel transmitters and wall- mount receiver. Suitable for all Sears and most other brand openers.	53778	3-Function Standard Size Transmitter Includes visor clip. 9 position, trinary code switch transmitter for use with 53000SR Series garage door openers and light controls.				

To order any accessory, please call your Sears Catalog Hot Line at 1-800-366-3000

SEARS / CRAFTSMAN®

Garage Door Opener Models: 139.53914SRT 139.53913SRT 139.53998SRT

HOW TO ORDER REPAIR PARTS

Now that you have purchased your Sears Garage Door Opener, should a need ever exist for repair parts or service, simply contact any Sears Service Center and most Sears Roebuck and Co. Stores. Be sure to provide all pertinent facts when you call or visit.

The MODEL NUMBER of your garage door opener is printed on a label located on the front panel of the opener.

All parts listed may be ordered from any service center and most Sears stores. TO ORDER REPAIR PARTS, ALWAYS GIVE THE FOLLOWING INFORMATION:

- PART NUMBER
- PART DESCRIPTION
- MODEL NUMBER
- NAME OF ITEM

If the parts you need are not slocked locally, your order will be electronically transmitted to a Sears Repair Parts Distribution Center for handling.

If your suspect radio control malfunction, contact your nearest SEARS Service Center.

MAINTENANCE AGREEMENTS YOUR WAY TO BUY TOMORROW'S SERVICE AT

TODAY'S PRICE..... With nationwide service and the benefits of a Sears warranty plus a Sears maintenance agreement, you don't have to worry about costly repairs resulting from normal use.

The maintenance agreement does not cover installation or re-installation of the product or damage resulting from external causes such as: acts of abuse, fire, flood, wind, lightning, freezing, etc.

To Purchase a Sears Maintenance Agreement - Ask Any Salesperson or Call Sears Service Today.

FULL 90 DAY WARRANTY ON GARAGE DOOR OPENER

For 90 days from the date of purchase, Sears will repair any defect in material or workmanship at no charge.

LIMITED WARRANTY

From the 91st day until one year from the date of purchase, Sears will furnish replacement parts for any defective parts, free of charge. You pay for labor,

LIMITED WARRANTY ON 1/2 HP AND 1/3 HP MOTORS FOR CHAFTSMAN OPENERS

1/2 HP Motor: After 1 year and through 5 years, Sears will furnish replacement parts for any defective parts in motor, free of charge. You pay for labor.

1/3 HP Motor: After 1 year and through 3 years, if the motor on this Garage Door Opener is defective, Sears will furnish a replacement motor, free of charge. You pay for labor.

LIMITATION ON LIABILITY

Sears will not be liable for loss or damage to property or any incidental or consequential loss or expense from property damage due directly or indirectly from the use of this product.

Some states do not allow the exclusion or limitation of incidental or consequential damages, so the above limitation or exclusion may not apply to you.

This warranty does not cover repairs necessary because of operator abuse or negligence, including failure to install, adjust and operate the opener according to instructions contained in the owner's manual.

WARRANTY SERVICE IS AVAILABLE BY SIMPLY CONTACTING THE NEAREST SEARS STORE OR SERVICE CENTER IN THE UNITED STATES.

This warranty gives you specific legal rights, and you may also have other rights which vary from state to state.

SEARS ROEBUCK AND COMPANY, Dept. 731CR-W Sears Tower, Chicago, IL 60684